DUMPSQUEEN

Introduction to Programming Using Python

Microsoft 98-381

Version Demo

Total Demo Questions: 5

Total Premium Questions: 40

Buy Premium PDF

https://dumpsqueen.com

support@dumpsqueen.com

dumpsqueen.com



QUESTION NO: 1 - (HOTSPOT)

HOTSPOT

You develop a Python application for your company.

You have the following code. Line numbers are included for reference only.

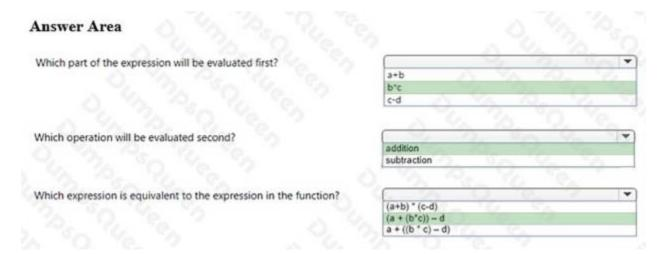
```
01 def main(a,b,c,d):
02 value = a+b*c-d
03 return value
```

Use the drop-down menus to select the answer choice that answers each question based on the information presented in the code segment.

Hot Area:

ANSWER:





Explanation:

References: http://www.mathcs.emory.edu/~valerie/courses/fall10/155/resources/op_precedence.html http://interactivepython.org/runestone/static/pythonds/BasicDS/InfixPrefixandPostfixExpressions.html

QUESTION NO: 2 - (HOTSPOT)

HOTSPOT

The ABC Video company needs a way to determine the cost that a customer will pay for renting a DVD. The cost is dependent on the time of day the DVD is returned. However, there are also special rates on Thursdays and Sundays. The fee structure is shown in the following list:

- The cost is \$1.59 per night.
- If the DVD is returned after 8 PM, the customer will be charged an extra day.
- If the video is rented on a Sunday, the customer gets 30% off for as long as they keep the video.
- If the video is rented on a Thursday, the customer gets 50% off for as long as they keep the video.

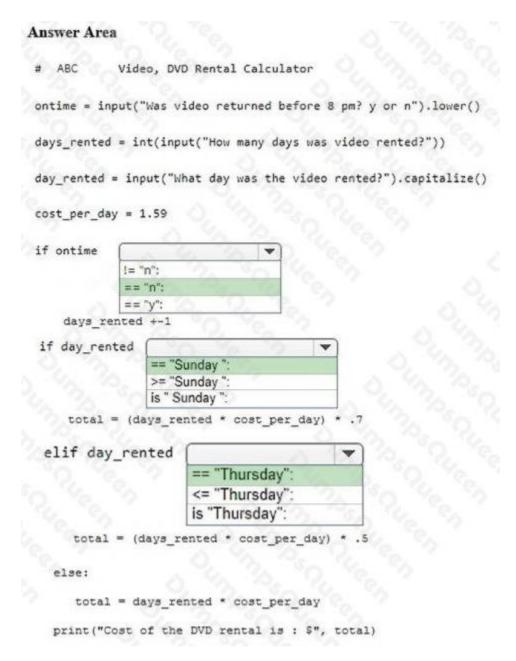
You need to write code to meet the requirements.

How should you complete the code? To answer, select the appropriate code segments in the answer area.

Hot Area:

```
Answer Area
 # ABC
            Video, DVD Rental Calculator
 ontime = input("Was video returned before 8 pm? y or n").lower(
 days_rented = int(input("How many days was video rented?"))
 day_rented = input("What day was the video rented?").capitalize()
 cost_per_day = 1.59
 if ontime
             != "n":
              == "n":
     days_rented +-1
 if day_rented
                 == "Sunday ":
                 >= "Sunday ":
                 is " Sunday ":
     total = (days_rented * cost_per_day)
  elif day_rented
                        == "Thursday":
                        <= "Thursday":
                       is "Thursday":
      total = (days_rented * cost_per_day)
     total = days_rented * cost_per_day
   print("Cost of the DVD rental is : $", total)
```

ANSWER:



Explanation:

References:

https://www.w3resource.com/python/python-operators.php https://www.w3resource.com/python/python-if-else-statements.php

QUESTION NO: 3 - (DRAG DROP)

DRAG DROP

You are writing a function that works with files.

DUMPSQUEEN

You need to ensure that the function returns None if the file does not exist. If the file does exist, the function must return the first line.

You write the following code:


```
import os
def get_first_line(filename, mode):
```

In which order should you arrange the code segments to complete the function? To answer, move all code segments from the list of code segments to the answer area and arrange them in the correct order.

Select and Place:

Code Segments if os.path.isfile(filename): return file.readline() with open(filename, 'r') as file: return None else:

ANSWER:



Explanation:

References: http://effbot.org/zone/python-with-statement.htm

QUESTION NO: 4

DUMPSQUEEN

You develop a Python application for your company.

A list named employees contains 200 employee names, the last five being company management. You need to slice the list to display all employees excluding management.

Which two code segments should you use? Each correct answer presents a complete solution. (Choose two.)

- A. employees [1:-4]
- **B.** employees [:-5]
- C. employees [1:-5]
- D. employees [0:-4]
- E. employees [0:-5]

ANSWER: BE

Explanation:

References: https://www.w3resource.com/python/python-list.php#slice

QUESTION NO: 5

You develop a Python application for your company.

You want to add notes to your code so other team members will understand it.

What should you do?

- A. Place the notes after the # sign on any line
- **B.** Place the notes after the last line of code separated by a blank line
- **C.** Place the notes before the first line of code separated by a blank line
- D. Place the notes inside of parentheses on any time

ANSWER: A

Explanation:

References: http://www.pythonforbeginners.com/comments/comments-in-python